


nora 4_{you}

Create the difference



2 nora 4you



© Thomas Goos

Contents

2 – 3 Introduction

4 – 9 Inlays

- 4 Room inlays
- 6 Routing systems
- 7 Symbols
- 8 Logo
- 9 Technical implementation

10 - 13 Planks and tiles

14 - 15 Special colors

Show who you are

With nora 4you, you can design your rooms exactly as you want them.

Flooring gives your rooms structure, personality and life. Personalized and unique products are the future – including for us. With nora 4you, we offer you just that: customized solutions that make your rooms special and distinctive in a way that is important to you. Your personal wishes are our benchmark – almost anything is possible.

Quality and functionality are crucial criteria when selecting floor coverings. It's not without good reason that

nora® rubber floor coverings are so successful. With nora 4you, we go one step further and put an additional focus on design and individuality. This allows you to creatively design, structure or accentuate your surfaces with colors, tile designs and inlays according to your specific requirements and ideas.

Facelift for your interior

Room inlays offer you endless options for creative design with added value.



Pictures: © Stefan Meyer



Room inlays are design elements. Depending on the color combination, design language and combination of materials, they change and shape the room. They visually enhance the floor, inspire and invite you to linger in the room at certain points. Whether used as part of a comprehensive design concept or as a decorative eye-catcher, inlays make a statement that can't be overlooked. They help give spaces a distinctive identity.

Our inlays meet the high quality standards as all nora floor coverings:

- extremely durable and long-lasting
- resilient and suitable for heavy-traffic rooms
- dimensionally stable no need for welding
- easy and economical cleaning



© Werner Huthmacher

Leading the way

A well thought-out routing system is based on the behavior of the users.

Routing systems help guide people through your facility. Whether for orientation, demarcation or escape routes - it is crucial that your routing system is always visible and understood. With nora 4you, you can adapt your routing system to your individual spatial circumstances. For example, color-coded stripes or signs in the floor help people to orientate themselves as they move through different sections or parts of the building.

In order to safely lead out of a building even in the dark, escape routes also require integrated light strips or other lighting elements. For this purpose, nora offers you a variety of inlay options.

Standard with design freedom

Choose from our standard symbols or design your own.

There are symbols that everyone understands. The imagery in them is universal and is used almost everywhere in a similar form, as it points to typical topics such as security and potential hazards. Here we offer you a wide range of standardized templates, which we can customize according to your requirements. Simply let us know your desired symbol, size, color and flooring and we'll take care of the rest.

Standard symbols



Customized symbols

In addition to our standard symbols, we will be happy to design and create individual symbols to suit your specific requirements.

Examples of installed symbols











© Jukka-Pekka Juvonen

Using your logo as an eye-catcher

Logos have a particularly lasting effect as floor inlays.

Many companies use every possible means and media to strengthen their brand and raise awareness of it for potential customers. With nora 4you we offer you an interesting option: Use the floor area of your reception or waiting area and put your logo in the spotlight as a large-scale inlay. This helps your customers and visitors to remember you. Repeated presentation of a logo is unconsciously but constantly perceived and powerfully reinforces brand awareness.

From design to floor

Easily turn your individual templates into high-quality flooring.

Would you like to implement your ideas as floor inlays? It's easy and we support you every step of the way. Whether it's drawings or image files, we create CAD-enabled files from your templates. Of course, we are happy to advise you on the design and presentation.

Before we start production, you will get the final layout of your inlay. After your approval it will be cut from nora floor coverings in a high-precision way. Your delivery comes pre-assembled, ready to fit and with a detailed installation plan. The installation itself is just as straightforward and fast as with standard flooring. We are also happy to support you with our technicians on site.



Submission of the desired artwork by the customer



Graphic implementation of the idea and quotation



Sending the design and approval by the customer



Production and delivery of the inlay







© Quapa creative minds

Planks and tiles for unlimited possibilities

With nora 4you, individual design succeeds in completely new dimensions.

The modularity of our products ensures endless design flexibility. The principle behind it is quite simple: Different plank and tile sizes are available in various designs and colors. By individually installing them, you can realize a unique interior design.

12 nora 4you Planks and Tiles 13

Creating an aesthetic impact

Different laying patterns and colors affect the atmosphere and structure of a room.

Our plank and tile concept gives you almost limitless freedom to design your rooms the way you want. You can use any combination of plank or tile shapes and colors to influence the overall design of the room. The laying pattern also has a decisive influence on the sense of space.

Planks enable you to create a distinctive and individual spatial effect in variants that are precisely tailored to your needs. Even with tiles, you can realize different laying patterns or set unusual accents. Our plank formats are available with most noraplan designs. We deliver planks in your choice of color and in five standard sizes. In addition, with monochrome installations of planks or tiles, the edges can be beveled to enhance the tiled, individual look while being easy to clean and maintain. Heat welding is not required, allowing for ease of installation while providing a hygienic seal.. Talk to us about your ideas and we will be happy to support you with individual planning.




Different formats for endless possibilities and individual room design.

noraplan®

~ 610 mm x 305 mm	
(~24.015 in x 12 in)	~ 1220 mm x 405 mm

~ 610 mm x 205 mm (~24.015 in x 8.07 in)

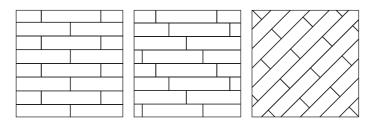
~ 610 mm x 152.5 mm (~24.015 in x 6 in)

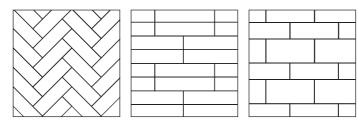


~ 1220 mm x 202.5 mm



~ 610 mm x 610 mm (~24.015 in x 24.015 in)





norament® arago™ norament®




~ 1004 mm x 1004 mm (~39.53 in x 39.53 in)



~ 1004 mm x 502 mm (~39.53 in x 19.76 in)


Further plank and tile sizes are available on request.



© Jack Lever

© Studio Beeldwerken

14 nora 4you Special colors 15



Your colors? Let's do it.

We can easily adapt special colors and corporate design specifications.

With over 300 colors and shades, even our standard product program provides outstanding choice. However, if you are looking for a different color, we will be happy to develop an individual color for your project. We can customize almost any color using samples or color codes (NCS, RAL, Pantone) and implement your wishes in the flooring. For example, you can design your entire building in one shade without compromising the functional properties of your flooring.

You can choose from different:

- base colors
- granules
- surface profiles

Do you have a special requirement? Simply send us a color sample or your desired color according to the color code. We will then send you a rubber sample in that color for testing and approval.



© Jesse Taylor

Cover picture: © Hanson Architects and Davide Saibene

Errors as well as misprints and changes reserved. No guarantee is given for the accuracy and completeness of the information. The product images in this document may differ from the original. This document is not a contractual offer and only serves to provide non-binding information.

The nora brand and all other registered trademarks used in this document are registered to nora systems GmbH or its affiliates or subsidiaries. Other labels used here are trademarks of their respective owners.

Publisher: nora systems GmbH, Weinheim

Contact address:

nora systems, Inc. 9 Northeastern Blvd. Salem, NH 03079 T: 800.332.NORA T: 603.894.1021 info-us@nora.com www.nora.com